



# RETHINK SPECS

Allegion's Overtur™ is a cloud-based suite of tools that enables architects and door hardware consultants to come together and collaborate on the specifications and security design of doors and openings.

Overtur provides a variety of apps to accomplish such tasks as:



Review designs in a real-time online environment



Transfer door data

– including electrical requirements



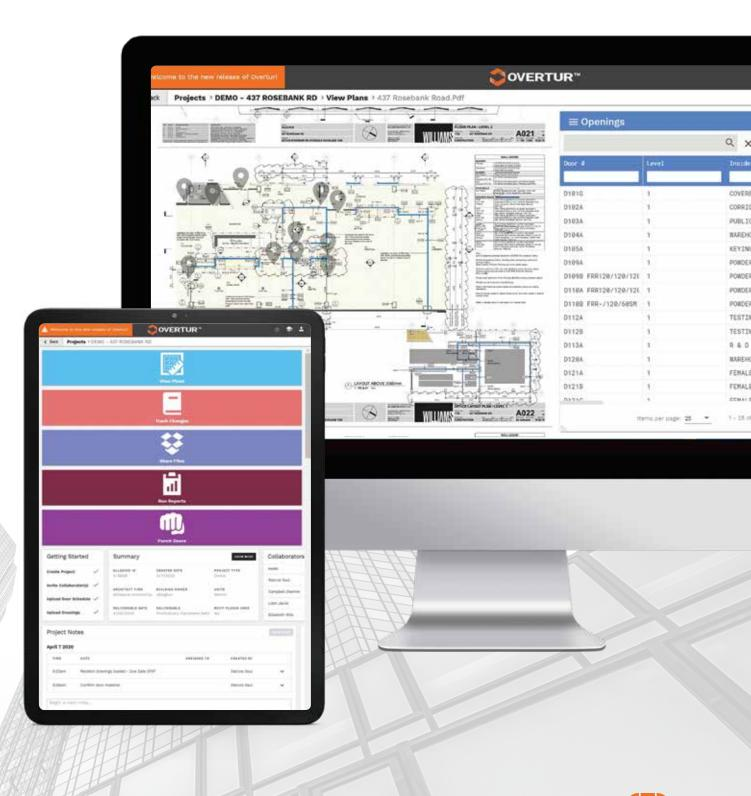
Upload door data, schedule and plans directly from BIM



Graphically track and review changes

Improved collaboration, coordination and productivity. Overtur is designed to simplify the process of specifying door hardware for your next project.







# Introduction

With the ever-increasing technical complexity of building, fire, and disability code compliance, it is more important than ever to specify the appropriate products for security and life-safety.

Allegion creates value by securing people and assets with seamless access wherever they reside, work, and thrive. Let our team of technically trained consultants assist you with product specification and door hardware scheduling to ensure appropriate compliance codes are met.

We have sales offices located in Auckland, Wellington, and Christchurch. We would be happy to discuss any project requirements you may have.

## Total solutions

Independently or as an integrated total solution, we can tailor any door hardware schedule to suit your individual security and safety needs for business or home.

**Briton** – Digital locks, door closers, emergency exit devices, fire door controls, floor springs, pivot sets, transom closers

**FSH** – Electric strikes, electromagnetic locks and hold open devices, electric drop bolts, electronic cabinet locks

Eco Schulte - Auto swing door operators

**Ives and Glynn-Johnson** – Door coordinators, general hardware, pivot sets, overhead stops and holders

**LCN** – Mechanical and electronic door closers, fire door controls

**Legge** – Door furniture, locks and latches, general hardware, hinges

**Schlage** – Electronic locks, door furniture, entrance handles, general hardware, keying systems, locks and latches, access control readers, and credentials

**Von Duprin** – Emergency exit devices, electronic door control products, electric strikes, exit devices, and power supplies



# Contents

4	Introduction	37	Door controls
7	Architectural hardware consulting services	38	LCN 4031, 4031T, 1461, 1461T Series
8	Commercial security solutions	39	LCN 4040XP, 4040XPT Series
		40	ECO Shulte ETS Series swing door operator
11	Electronic locks	41	Briton surface and concealed cam action closers
12	Schlage Omnia Fire Rated Smart Lock	42	Briton 1120, 1120T, 1130, 1130T door closers
13	Schlage eGO Smart Hotel Lock	43	Briton 5000, 7500 floor springs
14	Schlage Breeze accessories	43	Briton 2800 concealed transom closers
15	Schlage CO Series	44	Briton 2800, 7500 pivot sets
		44	Ives flush bolts
16	FSH FEL 990 Series electric mortice lock	45	Ives COR32 and COR7G door coordinators
16	FSH MEM2400LP mechanical electromagnetic lock	45	Briton door selectors
17	FSH FEM3500 Series elecromagnetic lock	47	Exit devices
17	FSH VE1260 motorised drop bolt	48	Briton 370 Series panic latch and panic bolt
19	Pull handles	49	Von Duprin 22 Series
		50	Von Duprin 33A, 88 Series
23	Door furniture	51	Von Duprin 99 Series
24	Legge 5300, 5400, 700, 500 Series	53	General hardware
24	Legge 8000, 6000, 67 Series	54	Schlage door stops
25	Legge levers	54	Legge latchbacks
26	Legge plate functions		
26	Legge 8000 Series escutcheons	55	Legge pull handles and push plates
27	Legge 6000, 67 Series escutcheons	55	Legge flush pulls
28	Legge 800 Series	56	Legge heavy duty roller catch
28	Legge G2 Series locksets	56	Schlage signage and coat hook
29	Schlage B250 Series deadlatch	56	Legge indicator bolt
29	Legge G2 Series deadbolt	57	Legge grabrails
31	Locks	57	Legge architectural hinges
		57	Schlage door viewer
32	Legge 991MF and 990MF mortice locks	58	Legge bolts - barrel, chain, and flush
33	Legge 995MF narrow stile mortice locks	60	Glossary and guides
33	Legge 951 short backset locks	61	Finish swatches and services
34	Schlage SR keying		
35	Schlage master keying		



# Leading the pack, keeping it local

It is imperative for homes and businesses to have contemporary, quality security hardware solutions. At Allegion, we take our leadership in the industry seriously and pride ourselves on being a local manufacturer, continually developing contemporary products to meet the needs of New Zealanders.

To further set us apart in the market, we offer an extensive selection of special finishes to complement architectural designs with a fully automated, leading edge electroplating plant.

With Allegion, you can be assured your door hardware specification combines innovation with style from start to finish.

www.allegion.co.nz





Allegion products are not only designed to complete your architectural vision, but also to suit the operational and security needs of a facility for seamless access.

We offer an extensive range of mechanical and electronic hardware and our experienced team can help you specify the right products to meet all your operational building requirements.

## When you partner with Allegion, you receive:

- Easy collaboration with Overtur
   Our cloud-based ecosystem allows
   project team members to collaborate on
   specifications, design, and construction of door security and openings.
- Experts across the regions With consultants across the country, you have one point of contact for all your interactions with Allegion.

#### Market leading warranties

We offer some of the best mechanical warranties in the market, and our 10-year mechanical warranty period is extended to 15 years for Matrix+ partners.

 NZ made innovative products
 Our local manufacturing and engineering capability are fit for purpose and gives the flexibility of late configuration. Accurate and detailed specifications Our specification team are experts in their field. Fully qualified and with over 50 years' of combined experience, we guarantee accuracy.

#### How we can help

- Hardware specifications
- Door-by-door schedules
- Product elevations
- Substitution request reviews
- Hardware submittals reviews
- Comprehensive product training
- Building, life-safety, and accessibility codes compliance
- Job site reviews and pre and post installation inspections

#### Getting started

Contact us and we'll connect you with an Allegion consultant in your area.

To get started, please share with us a copy of the following:

- Architectural floor plans
- Door and frame elevations
- Door schedule/details
- Any known requirements



Allegion serves the access and security needs of various projects, including commercial real estate, aged care facilities, hospitality, apartments, tertiary institutions, schools, government, and healthcare. We understand the practical and regulatory requirements for each market and have an experienced team to assist you in specifying compliant and functional door hardware solutions.



#### **Aged Care**

Aged care facilities have unique requirements that differ across each project and application. Accessibility is a key consideration, including visual disabilities where the colour of the door and the door lever must have visual contrast as per the building code. To enhance user functionality, cam action door closers help users by reducing the force required to open the door. Style is also important for these projects, and our range of special finishes provides options to enhance visual aesthetics of a project.









Products specified for commercial buildings need to be robust and suitable for heavy use. We can specify both interior and exterior products in marine grade stainless steel. Style is another key consideration and we have a range of durable products available in special finishes to suit your design needs. Security and electronic access options are also available. We understand the accessibility and fire code compliance requirements and can create schedules specifically for your project needs.











#### Hospitality

Style is a key consideration in hospitality projects that also have fire and accessibility compliance requirements. Allegion has products to meet both needs with our range of levers with the required accessibility design in 7 different special finishes. Necessary unique access control requirements are met by our digital lock solutions, such as Schlage eGO or Schlage Omnia.









#### **Apartments**

Apartment buildings have requirements that vary depending on the intended customers and use. Some situations may or may not require accessible door hardware, however our team of experts will ensure you get a compliant specification to suit your project. We have a range of electronic entry solutions that will allow you to differentiate your offering to potential buyers. The Schlage Omnia, for example, is a fire rated smart lock perfect for use in apartment buildings. Special finishes are also an opportunity to upgrade your project and provide a unique selling point to customers.



#### Education

Primary, secondary, and tertiary institutions have very different access and security requirements. The users of these building types are diverse, varying from small children to adults and those with and without accessibility requirements. For example, master keying is a service we provide for many primary or secondary construction projects, whereas tertiary institutions often require full electronic access solutions. Allegion assists with specification and scheduling to ensure accessibility, fire, and emergency evacuation compliance regulations are met.







#### Healthcare

The physical environment of a healthcare facility is the foundation of all that occurs in it. We believe optimising a healthcare facility's physical environment can have a direct link to improved patient health and safety. It also ensures physician and staff safety, security and performance; increasing operational efficiencies and financial outcomes.







# Schlage Omnia Fire Rated Smart Lock











Accessible



Virtual keys





Remote access with Schlage Wi-Fi Bridge BZ100



Built-in alarm



#### Technical specifications

- Easily programmable with the Schlage Breeze App
- Use voice commands via Google Assistant
- and Amazon Alexa
   Touch screen keypad up to 150 custom or
- scheduled pin codes
   Fingerprint scanner
- 1 year battery life (approximately 10 uses
- per day)
   Refer to page 14 for Schlage Breeze accessories

#### **Dimensions**

- External 313mm (L) x 53mm (W) x 28mm (D) Internal 310mm (L) x 53mm (W) x 3mm (D)

#### Certifications

- Fire rated: Product has been tested for us in fire doors. Refer to fire door manufacturer for approval.
- Accessibility: Compliant to the
  AS 1428:1-2009 Design for Access and Mobility

## Warranty

- 2 year mechanical and electronic For finish warranties, please refer to
- allegion.co.nz/finisheswarranty

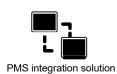
# Schlage eGO Smart Hotel Lock



Silver - Anodised Aluminium











with Schlage Breeze™ Hotel



Remote access with Schlage Wi-Fi Bridge BZ100

#### Technical specifications

- Operated with the Schlage Breeze Hotel app to manage virtual check-in or remote access
   Programmable cards or app-based access for fixed periods of time or days of the week
   App integration with existing PMS software via SDK/API
   Potential After Schlage Breeze

- Refer to page 14 for Schlage Breeze accessories

#### **Battery**

- 20,000 cycles (depending on operating conditions)

#### Certifications

- Fire rated: Product has been tested for us in fire doors. Refer to fire door manufacturer
- for approval.

   Accessibility: Compliant to the AS
  1428:1-2009 Design for Access and Mobility

## Warranty

- 2 year mechanical and electronic - For finish warranties, please refer to allegion.co.nz/finisheswarranty

# Schlage Breeze accessories



Schlage Wi-Fi Bridge (BZ100)



Schlage Encoder (BZ200)

#### Technical specifications

- Network: Wi-Fi 2.4GHz
- IEEE standard: 802.11 b/g/n
- Power interface: Type-C USB Power input: 5V/500mA

Wi Fi Bridge (BZ100) - 70mm (L) x70mm (W) x 20mm (D)

- Encoder (BZ200)

   70mm (L) x 70mm (W) x 26mm (D)

   Compatible with the Schlage Breeze Hotel system

#### Lock Compatibility

- Schlage Omnia™ Smart Lock Schlage eGO™ Smart Hotel Lock

## Warranty

- 1 year electronic



Schlage Keypad Controller (BZ300)



Schlage Lift Controller (BZ400)

#### Technical specifications

- Keypad Controller (BZ300) 125mm (L) x 79mm (W) x 15mm (D) Aluminum frame/tempered glass

- Bluetooth 4.1 DC12V power supply 15mA standby current
- -≈1A operating current -≈1.5S unlocking time
- IP66 water level MIFARE M1 S50 card type
- App and IC card unlocking

#### Lift Controller (BZ400)

- Bluetooth 4.1 Compatible with iOS7.0 or later / Android 4.3 smartphone

- or later
   9-16V DC power supply
   10 mA standby current, <400 mA working current
   MIFARE M1 S50 card type
- App and IC card unlocking

### Lock Compatibility

- Schlage Omnia™ Smart Lock Schlage eGO™ Smart Hotel Lock
- Warranty
- 1 year electronic

# Schlage CO Series





CO 100 CO 200





Certification



#### Technical specifications

- Available in cylindrical or mortice lock with 70mm backset as standard

- CO100

   Manually programmable

   Up to 500 users

   3-6 digit PIN codes

   User rights stored on lock

   Up to 2 years battery life

- CO200

   Computer programmable with audit trail\*

   Up to 2000 users and 2000 audit trails

   Up to 32 holidays and 16 time zones

   Operates with a keypad and proximity card

- Fire rated: Product has been tested for us in fire doors. Refer to fire door manufacturer

#### Warranty

- 10 year mechanical
  For finish warranties, please refer to allegion.co.nz/ finisheswarrantyl

<sup>\*</sup>Requires Handheld Device (HHD), sold separately

## FSH FEL990 Series electric mortice lock





#### Technical specifications

- Vestibule and Combination lock
- Handing (left or right)
   Fail safe/secure adjustable on site

- Metal or wood
   32mm to 50mm thick (extended spindle for up to 65mm thickness available)

- 60mm standard
- 70mm
- 89mm - 127mm

# Models

FEL990 - Non-monitored

#### FEL990M

Monitoring

- Monitored - Door monitoring by reed switch
- Lock status monitoring by combination of locking bar, deadlatching lock, and locking
- Dual key override monitoring (KOM)
- Request to exit (REX) via hub/handle(s)
   LED indication

#### Warranty

- 10 years mechanical
- 1 year electronic For finish warranties, please refer to allegion.co.nz/finisheswarranty

# FSH MEM2400LP mechanical electromagnetic lock





## Technical specifications

- Low power consumption
- Up to 1000kg holding force
   12V/24V DC field selectable
- Full monitoring lock status sensor
   Door status sensor and warning alarm
- Light panel

## Accessories

- Adjustable L bracket

#### Warranty

- 5 years mechanical
- Mounting plate extension 15mm - 1 year electronic

# FSH FEM3500 Series electromagentic lock





#### Technical specifications

- 280kg holding force- 12V/24V DC field selectable
- Built-in varistor (MOV) surge protection CE/C-Tick
- No residual magnetism

#### Models

FEM3500D - Double non-monitored

FEM3500DM - Double monitored

#### FEM3500

- Single non-monitored

#### FEM3500M

- Single monitored

## FEM3500FM

- Single flush mount

#### Accessories

- L and Z brackets for double FEM3500D and FEM3500DM universal
- L and Z brackets for single FEM3500 and
- FEM3500M universal FEM3500 bolt kit for 50mm thick doors

#### Warranty

- 5 years mechanical
- 1 year electronic

# FSH VE1260 motorised drop bolt





#### Technical specifications

- High torque motor driven drop bolt with up to 35kg pre-load/ side-load tolerance
- Up to 1000kg holding force Consumes an in-rush current of 290mA at 12V DC during locking/unlocking, 15mA at 12V DC while locked/unlocked - 1A power supply required for full pre-load capability
- Round and square end models

#### Accessories

- Surface mount boxes

- 40mm strike plate to cater for +/- 12mm door misalignment with 45mm minimum door thickness, square end

## Warranty

- 5 years mechanical
- 1 year electronic







# Schlage pull handles



\*Verona available in Satin Stainless Steel only

#### **Technical specifications**

- 316 Marine grade stainless steel
- Supplied for back-to-back fixing
   Other designs and sizes available on indent, price, and lead time for application
- Sold in pairs

#### Door type

- Timber, glass, or metal

#### Door thickness

- Timber or aluminium 32mm-70mm
- Timber or aluminium 32mm-55mm (Verona) - Glass 10mm-15mm

## Warranty

- 10 year mechanical
- For finish warranties, please refer to allegion.co.nz/finisheswarranty





# Legge plates

(Shown with an Alpha lever)



#### Technical specifications

#### Plate dimensions

- 5300 Series: 185mm (L) x 25mm (W) x 12mm (D) 5400 Series: 185mm (L) x 25mm (W) x 12mm (D) 700 Series: 168mm (L) x 48mm (W) x 11mm (D)
- 500 Series: 168mm (L) x 48mm (W) x 11mm (D)

# Door thickness - 32mm - 55mm

- 56mm 75mm (use extended screws)

#### Material

- Forged brassExtruded brass plates
- 5300 and 700 Series are also available in 316 marine grade stainless steel

#### Accessories

- Locks / Latches
- Legge 995MF mortice locks
   Legge 991MF and 990MF mortice lock (on request)

#### Others

- Extended screws

#### Warranty

- 30 year mechanical
- For finish warranties, please refer to allegion.co.nz/ finisheswarranty

# Legge roses

(Shown with an Alpha lever)



8000 Series



6000 Series



67 Series

## Technical specifications

#### Rose dimensions

- 6000 Series: Ø55mm x 12mm (D) 8000 Series: 57mm (L) x 57mm (W) x 12mm (D) 67 Series: Ø63mm x 11mm (D)

#### Door thickness

- 32mm-55mm passage 32mm-42mm privacy 56mm-75mm privacy (8000 Series)

#### Material

Forged brass

#### Backset

- 60mm standard on passage and privacy latch
   Suitable to use latch furniture with mortice locks and escutcheons

# Accessories

#### Locks / Latches

- Schlage 60mm latchbolt
- Legge 991MF and 990MF mortice lock
   FSH FEL990 electric mortice lock

#### Others

- Escutcheons Extended screws

## Warranty

- 30 year mechanical For finish warranties, please refer to allegion.co.nz/ finisheswarranty

# Legge levers



Antique Bronze Chrome Plate Oil Rubbed Bronze Polished Brass\* Satin Black Chrome Satin Brass\* Satin Chrome Plate

\*Brass variants can be lacquered or unlacquered on request

# Legge plate functions

(Shown on Legge 700 Series plate)









Indicating turn

Emergency release

Emergency release with indication





Accessible turn

Accessible turn with indication

# Legge 8000 Series escutcheons



Oval cylinder hole #8008



#8007



Euro cylinder hole #8012



Indicating turn #8014



Emergency release #8009



Accessible turn LH/RH #8054



Indicating emergency release #8014



Accessible indicating turn #8054IND



















Antique Bronze Chrome Plate Oil Rubbed Bronze Polished Brass\* Satin Black Chrome Satin Brass\* Satin Chrome Plate

\*Brass variants can be lacquered or unlacquered on request

## Technical specifications

- Ø50mm x D9mm
- Brass

#### Warranty

- 10 year mechanical For finish warranties, please refer to allegion.co.nz/finisheswarranty





# Legge 6000 Series escutcheons



# Technical specifications

- Ø50mm x D9mm
- Concealed fixing

#### Warranty

- 10 year mechanical For finish warranties, please refer to allegion.co.nz/finisheswarranty

# Legge 67 Series escutcheons



Oval cylinder hole #22



Turn snib #23



Emergency release #24



#### Technical specifications

- Ø50mm x D9mm
- Forged brass

- Warranty
- 10 year mechanical For finish warranties, please refer to allegion.co.nz/finisheswarranty

# Legge 800 Series







Bergen (B)





Please contact Allegion if you require an AS 1428.1-2021 accessibility compliant solution

#### Technical specifications

#### Plate dimensions

128mm (L) x 128mm (W) x 64mm (D)

- Forged brass levers and plates

- Fixing
   Back to back
- Concealed fixing on external plates

#### Door thickness

- 32mm - 50mm

## Accessories

## Locks/latches

- Legge 991MF and 990MF mortice lock

Other
- Extended screws

#### Warranty

- 30 year mechanical For finishes warranties, please refer to allegion.co.nz/ finisheswarranty

# Legge G2 Series locksets



Orbit



Neptune (N)

Fire rated

Satin Chrome Plate

#### Technical specifications

- ANSI grade 2 performance - Vandlgard® Option
- Rose specifications
   Orbit 70mm
- Neptune 75mm - Concealed fixing
- Backset
- 70mm standard
- 60mm and 127mm available Concealed fixing on external plates

#### Door thickness

- 32mm 50mm (Orbit and Neptune) 50mm 60mm (Neptune)

**Keyway**- Schlage C4 6-pin keyway profile

## **Functions**

#### Orbit - Entrance lock

- Neptune Entrance lock
- Passage latch Privacy latch
- Claasroom latch - Storeroom lock
- Dummy trimDouble cylinder lockVanguard entrance

## Warranty

- 10 year mechanical
- For finishes warranties, please refer to allegion.co.nz/ finisheswarranty

# Schlage B250 Series deadlatch



Satin Chrome Plate

Technical specifications	Models	Materials	Warranty
Door type - Timber or metal	<ul> <li>B250PD Nightlatch</li> <li>B252PD Double cylinder deadlatch</li> </ul>	<ul> <li>Chassis: steel, brass, and die cast components</li> <li>Outer forend: steel</li> </ul>	<ul> <li>10 year mechanical</li> <li>For finishes warranties, please refer to allegion.co.nz/ finisheswarranty</li> </ul>
Backset		<ul> <li>Strike plate: steel</li> </ul>	
- 70mm, 60mm available		<ul> <li>Latch: brass with 14mm throw</li> </ul>	
Door thickness - 35mm-44mm			

# Legge G2 Series deadbolt

Keyway
- Schlage C4 6-pin keyway standard
- Schlage E6 pin keyway optional
- Schlage Everest D keyway optional

Door thickness - 32mm - 50mm

**Keyway**- Schlage C4 6-pin keyway standard
- Schlage SRW keyway optional





(Single cylinder shown)

	Satin Chrome Plate	
Technical specifications	Functions	Warranty
- ANSI/BHMA grade 2 performance	- Double cylinder (key/key)	- 10 year mechanical
Rose specifications - Ø65mm	- Single cylinder (key/turn)	<ul> <li>For finishes warranties, please refer to allegion.co.nz/ finisheswarranty</li> </ul>
Backset - 60mm or 70mm adjustable		





# Legge 991MF mortice locks




Combination / Vestibule (C and V Series)





# Legge 990MF mortice locks



Polished Brass\* Satin Black Chrome Satin Brass\* Satin Chrome Plate Antique Bronze Chrome Plate Oil Rubbed Bronze

\*Brass variants can be lacquered or unlacquered on request

# Technical specifications

# Backset - 991MF 60mm

- 990MF 70mm, 89mm, and 127mm
- 990 N, D, S 60mm, 70mm, 89mm, 127mm

#### Door thickness

991MF / 990MF - 32mm to 50mm standard (extended, cylinders, spindles and strike plates available to accommodate thicker

#### Door type

- Metal

#### Materials

- Stainless steel inner and outer
- Forend and strike supplied as standard

#### **Functions**

- C Combination
- V Vestibule (for extended backset, specify 990MF V or C mortice lock)

- 990 D Deadlocking N Nightlatch
- S Sliding doors

#### Accessories

- Rebate kit (C, D, N, and V series) Long and short lipped strikes (V and C

#### Cylinder

- Oval cylinder

#### Furniture

- Legge 5300 & 5400 Series
- Legge 6000 & 8000 Series M version Legge 500 & 700 Series

- Legge 300 & 700 Series Legge 800 Series Legge 67 Series Schlage Form Series QuickFix™ compatible (991MF only)

# Warranty

- 30 year mechanical For finish warranties, please refer to allegion.co.nz/finisheswarranty

# Legge 995MF narrow stile mortice locks



🔵 Antique Bronze 💮 Chrome Plate 🌑 Oil Rubbed Bronze 🥟 Polished Brass\* 🌑 Satin Black Chrome 🛑 Satin Brass\* 💮 Satin Chrome Plate

\*Brass variants can be lacquered or unlacquered on request

#### Technical specifications **Functions** Accessories Warranty C - Combination - Extended spindles - 30 year mechanical 23mm standard30mm and 38mm also available Metal or wood face plateLong and short lipped strikes (V) - For finish warranties, please refer to allegion.co.nz/finisheswarranty V - Vestibule Door thickness - 32mm - 48mm standard - 51mm - 76mm also available Furniture - Legge 5300/5400 Series

# Door type - Metal

- Timber

# Legge 951 short backset locks



#### Technical specifications **Functions** Accessories Warranty - Single cylinder and turn Backset - Sliding or hinged - 10 year mechanical - 23mm (narrow stile) - Double cylinder - For finish warranties, please refer to allegion.co.nz/finisheswarranty - Slam shut strike plate - 30mm

# Door type - Metal - Timber

- 32mm - 55mm

allegion.co.nz

Door thickness

33

# Schlage SR keying



Standard Oval Cylinder



PD Cylinder



Rim Cylinder



**Round Mortice Cylinder** 



Euro Cylinder

Antique Bronze Chrome Plate Oil Rubbed Bronze

Polished Brass\* Satin Black Chrome Satin Brass\* Satin Chrome Plate

\*Brass variants can be lacquered or unlacquered on request

**Technical specifications** 

Materials

Warranty

Keys cut to depths 0 to 10
 Housing standard shape and size

- Drill resistant

- Nickel silver keys

- 10 year mechanical - For finish warranties, please refer to allegion.co.nz/ finisheswarranty

# Schlage master keying

Most Schlage and Legge locks are supplied individually keyed. A well-designed keying system facilitates more control and increased security. Specially keyed systems have been developed to enable end users to assign access to individuals for locks they are authorised to operate. Lost ball construction keying is available.



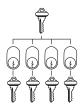
#### Keyed to Differ (KD)

All keys are individual and stand alone. Each lock can only be opened by its own individual key.



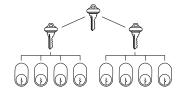
#### Keyed Alike (KA)

The system allows a number of locks to be operated by the same key as they are keyed to a specific code. This system is particularly suitable for residential applications with front and back doors.



#### Master keyed

This keying system locks in a group to be keyed individually and does not allow those individual keys to operate any other lock in the system. However all locks in the system can be operated by one master key.



#### **Grand master key**

With this system, locks in several groups are independently keyed with a master key for each group. Each group is independent of each other, and the grand master key will work with all locks in all groups.



#### Maison keying

A maison key system is a keying system that allows a lock to be opened with a number of unique individual keys. Typically found in applications like apartment buildings, it provides unrestricted access to common doors. Unlike master keyed systems, the lack of security makes this a less attractive option.





## LCN 4031 & 4031T Series



4031 Series door closer (Hold open arm shown)



4031T Series door closer





#### Technical specifications

- Universal, fully reversible, non handed door
- Independent adjustable valves for backcheck, closing, and latching speeds
- Optional SRI primer for corrosive conditions
- High strength cast iron construction

#### Door type

- Timber or metal

#### **Functions**

- Regular (R)
- Hold open (HO), optional

#### Models

- 4031 Regular arm
- Internal door size 660mm-1219mmExternal door size 660mm-914mm

Aluminium

- 1-4 adjustable closer strength

#### 4031T

- Internal door size 660mm-965mm
- 1-3 adjustable closer strength

#### Accessories

Non handed metal cover

Dark Bronze

- Non handed single lever arm
- Drop plate PA shoe
- Hold open arm
- Adaptor plate
- **4031T only** Standard track
- Hold open clip

#### Warranty

- 30 year mechanical For finish warranties, please refer to allegion.co.nz/finisheswarranty

# LCN 1461 & 1461T Series



1461 Series door closer



1461T Series door closer

Aluminium

Black



Dark Bronze





#### Technical specifications

- Universal, fully reversible, non handed door closer
- Certified NSI/BHMA A 156.4-2019 American Standard for door controlsclosers
- Tested to 2,000,000 cycles High-strength cast iron construction

- Door type
   Interior, exterior
   Timber or metal

- Functions
   Regular (R)
- Hold open (HO) Delayed action (DA)
- Cush-n-stop (CNS)
- Hold open cush-n-stop (CNS-HO)

#### Models

#### 1461

- Regular arm
- Internal door size 610mm-1524mm External door size 610mm-1219mm
- 1-6 adjustable closer strength

## 1461T

- Track arm
- Internal door size 660mm-965mm
- 1-3 adjustable closer strength

## Accessories

- Non handed metal cover
- Hold open clip Adaptor plate
- Drop plate PA shoe

# 1461 only

- Blade stop spacer

#### 1461T only

Track roller

#### Warranty

- 30 year mechanical
- For finish warranties, please refer to allegion.co.nz/finisheswarranty

- Track bumper

## LCN 4040XP & 4040XPT Series



4040XP Series door closer (Hold open arm shown)



4040XPT Series door closer





Aluminium

#### Technical specifications

- Universal, fully reversible, non handed door
- Independent adjustable valves for backcheck, closing and latching speeds
  - High strength cast iron construction

Door type - Timber or metal

#### Functions

- Regular (R)
- Hold open (HO)
   Cush-n-stop (CNS)
   Hold open cust-n-stop (CND-HO)

# Model specifications

- **4040XP**  Internal 610mm-1524mm
- External 610mm-1219mmm1-6 adjustable closer strength

#### 4040XPT

- Internal 610mm-1219mm
- External 762mm-914mmm 1-4 adjustable closer strength

## Accessories

- Adaptor plate Drop plate Hold open arm
- Cush-n-stop armHold open cush-n-stop arm
- Metal cover

## 4040XPT only

- Track roller Hold open clip

#### Warranty

- 30 year mechanical For finish warranties, please refer to allegion.co.nz/finisheswarranty

Note: LCN4041 delayed action model also available Please speak to your Allegion consultant for more information

# ECO Shulte ETS Series swing door operator







#### Technical specifications

- Approved as a hold-open device for fire and smoke protected doors
   Can be set for both low energy (only 4W on standby) and full power functions
- Push + Go feature allows the door to automatically open

## Accessories

- Slide rail arm Standard arm

- Standard arm- Mounting plate- Open stop- Activation sensor- Push plate actuator

## Warranty

- 10 year mechanical
   2 year electronic
   For finish warranties, please refer to allegion.co.nz/finisheswarranty

# Briton surface cam action closers



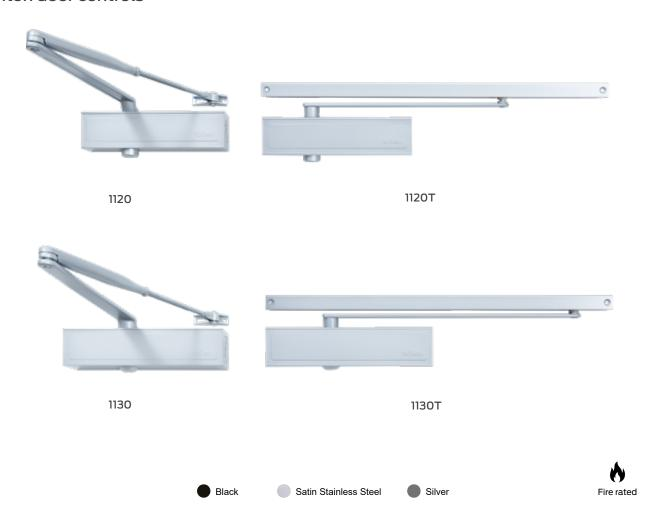
Technical specifications	Model	Functions	Warranty
Door type	2300	- Extruded aluminium body with cam action	- 10 year mechanical
- Timber or metal	<ul> <li>850mm-1100mm size</li> <li>40-80kg weight</li> </ul>	technology - High quality hydraulic fluid with built-in	<ul> <li>For finish warranties, please refer to allegion.co.nz/finisheswarranty</li> </ul>
Angle of opening	- Push/pull type	temperature compensation	,
- 80°	- 2-4 adjustable strength	- Backcheck	
- 80°-120° mechanical hold-open (optional)	,		
,	2700		
	- 850mm-1250mm size	<ul> <li>Extruded aluminium body with cam action</li> </ul>	
	<ul> <li>40-100kg weight</li> </ul>	technology	
	- Push/pull type	<ul> <li>High quality hydraulic fluid with built-in</li> </ul>	
	- 1-5 adjustable strength	temperature compensation	
		- Backcheck	

# Briton concealed cam action closer



Technical specifications	Model	Functions	Warranty
Door type	2400	- Compact concealed overhead closer	- 10 year mechanical
- Timber or metal	<ul><li>850-1100mm size</li><li>40-80kg weight</li></ul>	<ul> <li>Extruded aluminium body with cam action technology</li> </ul>	<ul> <li>For finish warranties, please refer to allegion.co.nz/finisheswarranty</li> </ul>
Angle of opening	<ul> <li>Non handed type</li> </ul>	<ul> <li>High quality hydraulic fluid with built-in</li> </ul>	
- 80°	<ul> <li>2-4 adjustable strength</li> </ul>	temperature compensation	
<ul> <li>80°-120° mechanical hold-open (optional)</li> </ul>	)	<ul> <li>Aluminium side track</li> </ul>	

## Briton door controls



#### **Technical specifications** Models Accessories Warranty - Universal application fits standard, top 1120 - Hold open arm - 10 year mechanical jamb, and parallel arm installations Independent adjustable valves for - Regular arm - 850mm-1100mm maximum door width For finish warranties, please refer to allegion.co.nz/finisheswarranty - Parallel arm bracket - 45-80kg door weight - 2-4 adjustable closer strength Adaptor plate Parallel arm drop plate backcheck, closing, and latching speeds - Non-handed Functions - Regular (R) - Hold open (HO) 1120T - Track arm - 850mm-1100mm door width for parallel arm - 750mm-950mm for track arm 40-80kg weight for parallel arm 20-60kg for track arm 1-3 adjustable closer strength

1130

1130T - Track arm

Regular arm
- 850mm-1400mm maximum door width
- 40-120kg door weight
- 2-6 adjustable closer strength

- 850mm-1250mm door width for parallel arm - 850mm-1100mm for track arm

- 40-100kg weight for parallel arm - 40-80kg for track arm - 1-4 adjustable closer strength

42 Allegion Commercial Guide

# Briton floor springs



5000 Floor spring



## Satin Stainless Steel

#### Technical specifications Model Accessories Warranty Tested to 500,000 cycles Cover plate - 10 year mechanical Dual action floor spring with 3 installation 307mm (L) x 108mm (W) x 40mm (D) - For finish warranties, please refer to Top pivot adjustments Closing and latching speed adjustments control the door during operation - 100kg door weight - 44mm minimum timber door thickness - Bottom strap allegion.co.nz /finisheswarranty Offset pivot - 37mm minimum metal door thickness - Interchangeable spindle 5mm–35mm - Cast iron body - 10mm-12mm glass door thickness with patch fittings Functions - Non hold open - 1000mm maximum door leaf width (5003) - 1100mm maximum door leaf width (5004) - Hold open 90° - 3 fixed closer strength (5003) - Hold open 105° - 4 fixed closer strength (5004) 7500 - 341mm (L) x 78mm (W) x 60mm (D) - 300kg door weight - 40mm minimum timber door thickness - 37mm minimum metal door thickness - 750mm-1400mm maximum door leaf width

## Briton 2800 concealed transom closers

- 3-6 adjustable closer strength



#### Aluminium Warranty Technical specifications **Functions** Accessories - Adjustable spring strength to suit door - Non hold open Cover plate - 10 year mechanical - Adjustable closing and latch speed - Optional 90° and 105° hold open - Side load arm standard, optional end load - Hold open 90° - Hold open 105° Bottom pivotEnd load arm - For finish warranties, please refer to allegion.co.nz/finisheswarranty Heavy duty pivotMetal fire box - Max door weight 80kg Door type - Timber or metal doors Closer strength - 2-4 adjustable 1100mm maximum width

# Briton pivot sets





7500 2800

Satin Stainless Steel

#### Technical specifications

- Adjustable top pivot set Stainless steel cover plate for top pivot
- Needle roller bearing for top pivot
   Height adjustable bottom strap

# Door type - Timber or metal

Accessories
- Fixings for timber and steel

## Model

- 2800 - Up to 1100mm door size
- 40mm door thickness80kg maximum door weight

#### 7500

- Up to 1400mm door size
- 250kg maximum door weight

#### Warranty

- 10 year mechanical For finish warranties, please refer to allegion.co.nz/ finisheswarranty

## Ives flush bolts







Ives FB41B (Bottom)

Satin Chrome Plate

#### **Technical specifications**

– Bolt: 19mm throw with 22mm vertical adjustment – Body size: 216mm (L) x 25mm (W)  $\,$  x 52mm (D)

- Door type
- Material

Warranty

- 10 year mechanical For finish warranties, please refer to allegion.co.nz/

- Steel plate - Cast brass

# Ives door coordinators



Technical specifications	Door type	Material	Warranty
- COR32 - 864mm-1320mm door opening - COR42 - 1320mm-1830mm door opening - COR52 - 1575mm-2340mm door opening	- Timber or metal	- Aluminium	- 10 year mechanical - For finish warranties, please refer to allegion.co.nz/ finisheswarranty
<ul> <li>COR7G and COR9G - up to 101mm (active door) and 1016mm (with astragal on inactive door), or up to 864mm (astragal on both doors)</li> </ul>		- Forged brass	

# Briton door selectors



Satin Stainless Steel

Technical specifications	Door type	Material	Warranty
<ul> <li>B3000/180 for pairs of doors up to 1800mm</li> <li>B3000/230 for pairs of doors up to 2400mm</li> <li>B4000/305 for doors fitted with exit hardware</li> </ul>	- Timber or metal	- Stainless steel	10 year mechanical     For finish warranties, please refer to allegion.co.nz/finisheswarranty





## **Briton 370 Series**



B378E Reversible rim panic latch



Silver

#### Technical specifications

- Single door applications Tested to 600,000 cycles
- Reversible

#### Door type

- Timber or metal

Door size - 665mm - 1300mm (W)

#### Stile width

- Minimum 78mm with 13mm rebates
   Minimum 90mm with 25mm rebates

#### Material Warranty

- Zinc die cast chassis - Steel rods and crossbars
- 10 year mechanical For finish warranties, please refer to allegion.co.nz/



B376E Vertical panic bolt



Material

- Zinc die cast chassis

- Steel rods and crossbars

#### Technical specifications

- Single door applications or used with 377E double door set for double rebated door applications
- Door type
   Timber or metal

- Door size 665mm 1300mm (W) Extra long shoot for door heights up to 3350mm

- Stile width
   Minimum 78mm with 13mm rebates
   Minimum 90mm with 25mm rebates

#### Warranty

- 10 year mechanical
- For finish warranties, please refer to allegion.co.nz/ finisheswarranty

# Von Duprin 22 Series



Rim device (VD22EO)



Vertical rod device (VD2227EO)



Accessories

- Vertical extension rods - Hex dogging key

- Alarm kit - Knob - Lever - Nightlatch - Thumbpiece



#### Technical specifications

- Single and double door applications
   Reversible handing
   Surface mounting
   Available in two lengths: 914mm and 1220mm

# Door type - Aluminium

- Timber Metal

- Door thickness
   Surface mounted: 19mm minimum
   Through bolt: 44mm to 57mm

- Door width
   914mm-673mm minimum\*
   Up to 2314mm for vertical rod device (3050mm high when fitted with extension rods)

- Stile width
   VD22 minimum 111mm with optional 1609 strike
- VD2227 minimum 92mm

\*Based on standard strike and 13mm stop

#### Warranty

- 10 year mechanical For finish warranties, please refer to allegion.co.nz/ finisheswarranty

## Von Duprin 33A Series



Satin Chrome Plate



## Technical specifications

- Single and double door applications
- Non-handed Push pad exit device
- VD3327A-EO exit only surface mounted vertical rod device (suitable for standard door height 2134mm)

# Door type - Timber

- Metal

#### Door thickness

- Surface mounted: 19mm minimum
- Through bolt: 44mm-57mm

#### Door width

- 711mm–914mm

#### Stile width

- Double rebated door: 76mm minimum with optional 1609
- Double non-rebated door: 44mm minimum

#### Accessories

- Exit alarm kit
- Electric latch retraction
  Nightlatch

- Vertical extension rods
- Hex dogging key
- Universal strikes

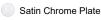
#### Warranty

- 10 year mechanical
- For finish warranties, please refer to allegion.co.nz/ finisheswarranty

# Von Duprin 88 Series



#### VD88EO





#### Technical specifications

- Single and double door applications
- Reversible handingPush bar exit device
- Door type All door types

#### Door thickness

- Surface mounted: 19mm minimum Through bolt: 44mm–57mm

#### Door width

#### Stile width

50

- VD88EO: 111mm minimum with standard
   299 strike; 100mm minimum with optional 1606 strike
- VD8827EO: 71mm minimum on single door; 64mm min on double non-rebated doorset

## Accessories

- Vertical extension rods
- Hex dogging keyUniversal strikes
- Vertical extension rods

# Warranty

- 10 year mechanical
- For finish warranties, please refer to our website allegion.co.nz/finisheswarranty

# Von Duprin 99 Series



#### VD99EO



Satin Chrome Plate

#### Technical specifications

- Single and double door applicationsReversible handingPush pad exit device

Door type
- Aluminium, hollow metal or timber hinged doors

- Door thickness
   Surface mounted: 19mm minimum
- Through bolt: 44mm-57mm

#### Door width

- 711mm minimum\*

- Stile width
   VD99EO: 111mm minimum with standard
- 299 strike VD9927EO: 94mm minimum

\*Based on standard strike and 13mm stop height

#### Models Accessories

- VD99EO: exit only rim
- device VD99EO-F: exit only fire rated rim device
  VD9927EO: exit only
- surface mounted vertical rod device
   VD9927EO-F: exit only fire rated surface
- mounted vertical rod device (suitable for standard door height 2134mm)


- Exit alarm kit Quiet electric latch

- Quiet electric latch retraction Nightlatch with pull Breakaway lever Vertical extension rods Hex dogging key Universal strikes

Warranty

- 10 year mechanical For finish warranties, please refer to allegion.co.nz/





# Schlage door stops











12821

19022

19025

19028 19027 19029

19030







13001

13002

19035 19036

Model	Fixing	Finishes	Size
12821	Floor	Satin Chrome Plate	45mm diameter, 75mm projection
19022	Floor	Satin Pearl	50mm diameter, 38mm projection
19025	Floor	Satin Stainless Steel	45mm diameter, 60mm projection
19028	Floor	Matt Black	45mm diameter
19027	Floor	Satin Chrome Plate	45mm diameter
19029	Floor	Satin Pearl	45mm diameter
19030	Floor	Satin Nickel Plate	40mm height, 40mm width
19305	Floor	Satin Chrome Plate Matt Black	75mm projection
13001	Wall	Satin Stainless Steel	80mm projection; 50mm diameter
13002	Wall	Satin Stainless Steel	75mm projection

# Legge latchbacks



WMLB-4



FMLB-6



FMLB-10

Satin Chrome Plate

Model	Fixing	Size	Warranty
WMLB-4	Wall	100mm	- 10 year mechanical
FMLB-6	Floor	100mm	<ul> <li>For finish warranties, please refer to allegion.co.nz/finisheswarranty</li> </ul>
FMLB-10	Floor	175mm	refer to unegleritos. 12 milones warranty

# Legge pull handles and push plates



Antique Bronze	Oil Rubbed Bronze	Polished Stainless Steel (on special request)	Satin Black Chrome	Satin Stainless Steel
7 tillique Bronze	Oli i tabboa biolizo	Tolloriou otalinious oteon (on opeolar request)	- Catill Black Chilonic	Catin Ctannood Ctool

Model	Description	Dimensions	Fixing	Warranty
401	Pull handle	300mm x 65mm plate 150mm x 16mm pull	Visible or concealed	10 year mechanical     For finish warranties, please refer to allegion.co.nz/finisheswarranty
406	Push plate	300mm x 65mm plate 200mm x 16mm pull	Visible or concealed	
601	Pull handle	300mm x 100mm plate	Visible or concealed	
606	Push plate	300mm x 100mm 200mm x 16mm pull	Visible (606-V) Concealed (606-C) Concealed (606-C-to suit 401 pull)	
1351	Pull handle (also available without rose)	150mm x 16mm pull 200mm x 16mm pull with rose		
1353	Offset pull handle on 38mm rose	200mm x 16mm		

# Legge flush pulls



Satin	Stain	less	Steel

Model	Dimensions	Warranty
1962	100mm (L) x 50mm (W) x 19mm (D)	- 10 year mechanical
1964-01	120mm (L) x 35mm (W) x 12.5mm (D)	For finish warranties, please refer to allegion.co.nz/finisheswarranty

# Legge heavy duty roller catch





#### Technical specifications

- 304 grade stainless steel components
- Adjustable for different door clearances

## Warranty

- 10 year mechanical For finish warranties, please refer to allegion.co.nz/ finisheswarranty

# Schlage signage and coat hook















16241

16251

16261

16281

16291

16271

12921



Model	Description	Dimensions
16241	Male symbol	110mm (H) x 120mm (W)
16251	Female symbol	110mm (H) x 120mm (W)
16261	Disabled symbol	110mm (H) x 120mm (W)
16281	Shower symbol	110mm (H) x 120mm (W)
16291	Baby change symbol	110mm (H) x 120mm (W)
16271	Unisex symbol	110mm (H) x 120mm (W)
12921	Hat and coat hook	80mm (L) x 20mm (W)

# Legge indicator bolt



1461

Satin Chrome Plate

## Technical specifications

- Suitable for timber and metal doors
- Clear indication of availability of a room - External release slotted button permits access under
- emergency conditions
   Zinc die cast material

- Indicator bolt or surface mounted bolt (without the indicator)

Description

- Warranty
- 10 year mechanical For finish warranties, please refer to allegion.co.nz/ finisheswarranty

# Legge grab rails







LGR305-45S



LGR750-90S



#### Technical specifications

- 304 grade stainless steel
- Peened grip finishThree versions, straight, 45° and 90°
- Disability code compliant
- Satin stainless steel fixings included

#### Model

- LGR610S - Grab rail – straight - 610mm length

#### LGR305-45S

- Grab rail 45
- 305mm x 305mm

#### LGR750-90S

- Grab rail 90°
- 750mm x 750mm

#### Warranty

- 10 year mechanical For finish warranties, please refer to allegion.co.nz/ finisheswarranty

# Legge architectural hinges



13221



13222



13225

Satin Stainless Steel

Model	Description	Dimensions
13221-01	Broad butt, loose pin hinge	100mm x 75mm
13221-03	Broad butt, loose pin hinge	100mm x 100mm
13222-02	Broad butt ball bearing hinge, fixed pin	100mm x 75mm
13222-04	Broad butt ball bearing hinge, fixed pin	100mm x 100mm
13225	Fast fix ball bearing hinge, fixed pin	100mm x 68mm

# Schlage door viewer



DV004

Antique Bronze





Satin Chrome Plate




#### Technical specification

- 180 degree view angleBrass material

#### Warranty

- 10 year mechanical
- For finish warranties, please refer to allegion.co.nz/ finisheswarranty

# Legge barrel, chain, and flush bolts



Satin Chrome Plate Satin Stainless Steel (chain bolt only)

Model	Description	Size	Warranty
1851 LG12SB LG12NSB 1912 4012 6012 8012	Chain bolt 100mm Socket bolt Necked socket bolt Flush bolt Flush bolt Flush bolt	600mm chain length 150mm (L), Ø12mm 150mm (L), Ø12mm 150mm (L), 25mm (W) 400mm (L), 25mm (W) 600mm (L), 25mm (W)	10 year mechanical     For finish warranties, please refer to allegion.co.nz/ finisheswarranty
1913	Dust socket	800mm (L), 25mm (W) 43mm (D), suits Ø12mm bolt	

# Legge flush bolts



#### Common terms

#### **Backset**

The distance from the edge of the door to the centre of the hole for the spindle/lever.

#### Classroom lock

Outside handle locked and unlocked by key. Inside handle always unlocked

#### **Door preparation**

The cut-outs or holes made to the door for the lock and/or lever being installed.

#### **Door thickness**

The measurement from outside face of the door to inside face of the door. All locks have a minimum/maximum door thickness.

#### Double cylinder deadbolt

Deadbolt thrown or retracted by the key from either side. Bolt automatically deadlocks when fully thrown.

#### Double cylinder deadlatch

Deadlocking latchbolt retracted by the key from either side. No hold-back feature

#### **Mortice lock**

A lock which is set within the body of a door in a recess or mortice, as opposed to one attached to the door surface.

#### **Nightlatch**

Deadlocking latchbolt retracted by the key from outside or by inside turn. Rotating turn and activating hold-back feature keeps latch retracted.

## Single cylinder and turn deadbolt

Deadbolt thrown or retracted by the key from outside or by inside turn. Bolt automatically deadlocks when fully thrown.

#### Stile

The vertical edge of the door where door furniture is fixed. A thin stile, i.e. one with a glass pane near the edge of the door may have implications for which backset can be used.

#### Storeroom lock

Outside handle fixed. Entrance by key only. Inside handle always unlocked.

# Technical compliance



#### Fire Rating:

Product has been tested for use in fire doors. Refer to fire door manufacturer for approval.



#### Accessibility:

Compliant to the AS 1428:1-2009 Design for Access and Mobility.

Caution: When door closers are installed and adjusted to meet reduced opening force requirements, there may be insufficient power to reliably close and latch the door, depending on prevailing operating conditions.

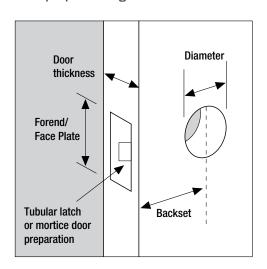


#### Electromagnetic compatibility:

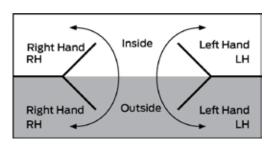
Meets EN 61000-6-1 (emission) EN 61000-6-2 (immunity) standards.

# Lever handing and general information

Door preparation guide

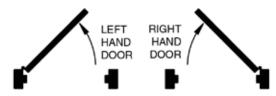


#### Lever handing guide

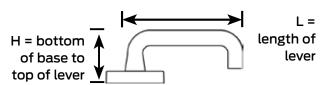


#### USA lever handing guide

When ordering LCN handed closers, use this chart



#### Lever dimension guide



60

# Finish glossary



<sup>\*</sup>¹ Brass variants can be lacquered or unlacquered on request \*² Contact Allegion or look online for coating type

Note: Colours are indicitive only and subject to limitations in the printing process

#### Services

#### **Scheduling**

A comprehensive door schedule specification service is provided. Door hardware schedules are available with no obligation.

#### Master keying

Master Keying is a method of controlling access through a building. A key schedule is prepared from provided floor plans. It includes a key matrix, which locates keys and locks and their distribution and usability. Security is based on a system where one lock has its own key. This key will not operate any other locks in the property/building, however where all locks are in the same property/building the locks can be operated by the one master key.

#### Keyed Alike - KA

More than one lock being operated by the same key.

#### Keyed to Differ - KD

One lock is opened with a single key.

## Product application classification

## Residential and light duty

Moderate use. Typical applications include residential homes, apartments, and low traffic offices.

#### Commercial

Moderate to high traffic flow. Typical applications include classrooms, storerooms, entrance/fire applications.

#### Heavy duty

Excessive high usage/high security subject to abuse. Typical applications include prisons, stairwell doors, and air pressure differential.



Highly favoured for architecturally designed homes and commercial projects, Legge's Luxe. portfolio includes a total of 10 luxurious finishes with a range of 10 lever and 7 plate designs.

The New Zealand designed and assembled Legge Luxe. collection is the perfect touch of luxury at every turn.













Satin Black Chrome

Oil Rubbed Bronze

Antique Bronze









Satin Brass Lacquered

Satin Brass Unlacquered

Polished Brass Lacquered









Satin Nickel

Satin Chrome

Chrome





#### **About Allegion™**

Allegion (NYSE: ALLE) is a global pioneer in seamless access, with leading brands like CISA®, Interflex®, LCN®, Schlage®, SimonsVoss® and Von Duprin®. Focusing on security around the door and adjacent areas, Allegion secures people and assets with a range of solutions for homes, businesses, schools and institutions.

For more, visit www.allegion.co.nz

# A passion for excellence

Brio Briton LCN LEGGE SCHLAGE

Due to continuous product development, some products may vary from that shown. The Allegion guarantee, shown on the pages within, applies only when properly installed and subjected to no more than fair wear and tear. This guarantee does not extend to labour costs, personal loss, death or injury or economic, consequential or property damage of any kind whatsoever. Due to the nature of the printing process, colours may vary from those shown in this brochure.

#### Allegion New Zealand

Freephone 0800 477 869 Freefax 0800 477 868 Email nzinfo@allegion.com

www.allegion.co.nz

#### Allegion Australia

Freephone 1800 098 094 Freefax 1800 098 095 Email info.au@allegion.com www.allegion.com.au

